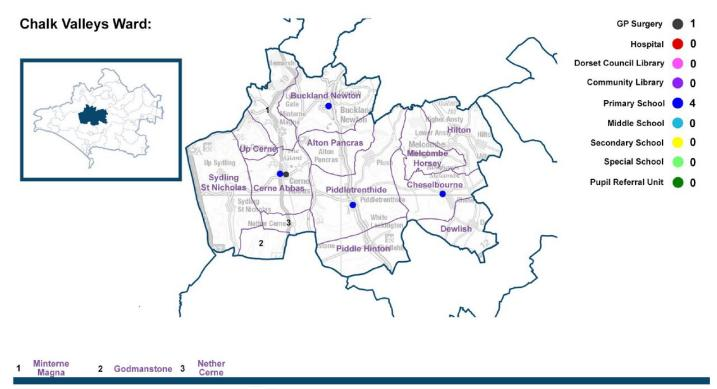
Ward Profile Chalk Valleys Ward







1 Councillor



3,890 Electors



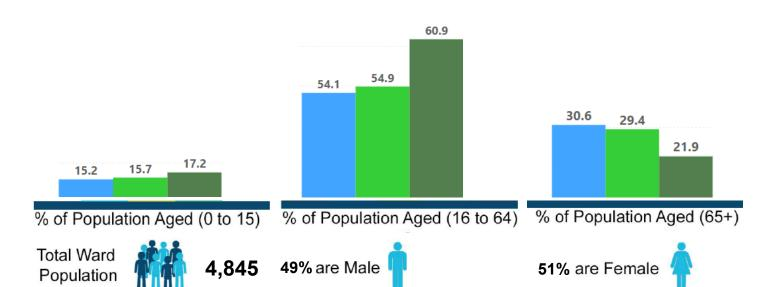
2,320 Residential Properties

Chalk Valleys Ward is comprised of the following Parishes:

Alton Pancras, Buckland Newton, Cerne Abbas, Cheselbourne, Dewlish, Godmanstone, Hilton, Melcombe Horsey, Minterne Magna, Nether Cerne, Piddlehinton, Piddletrenthide, Sydling St Nicholas and Up Cerne

Chalk Valleys
Dorset
Bournemouth, Christchurch and Poole

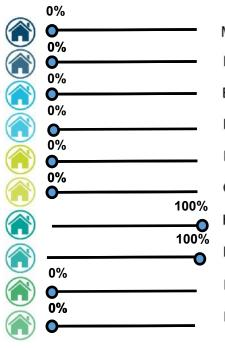
Age Profile:



Ward Profile Chalk Valleys Ward



Demographics	Chalk Valley Ward	Dorset Council	ВСР
% of Population White British	94.9	93.9	82.4
% of Population Ethnic Minority	5.1	6.1	17.6
% of Population Who Describe Health Good/Very Good	83.4	80.7	81.6
% of Population Who Describe Health Bad/Very Bad	4.3	5.1	5.3
% of Population with a long term illness/disability	17.1	19.8	18.5
% of Population within Communal Establishments	1.7	2.1	2.6
% of Population Providing Unpaid Care	8.9	9.8	8.8
% of Population Whose Main Language is not English	1.7	1.9	8.8
Claimants Female - % of 16-64 Population	0.8	1.1	1.7
Claimants Male - % of 16-64 Population	0.6	1.3	2.3
Claimant Total - % of 16-64 Population	0.8	1.0	2.0



Multiple Deprivation

Income Deprivation

Employment Deprivation

Education Deprivation

Health Deprivation

Crime

Deprivation in Chalk Valleys Ward

When considering Deprivation, areas within the top 20% nationally are of most concern. In this measure we have calculated the proportion of households in areas in each ward which fall into the top 20% nationally for each domain. These are areas that are considered as suffering severe deprivation in a national context within that category.

Housing and Services Deprivation

Living Environment Deprivation

Income Deprivation Affecting Children

Income Deprivation Affecting Older People

Mosaic Data for Chalk Valleys Ward

Ward MOSAIC Top 5	Chalk Valleys Ward
C Country Living	84%
D Rural Reality	16%
H Aspiring Homemakers	0%
B Prestige Positions	0%

Mosaic data is produced by Experian and segments household into sixteen different 'Groups' based on their lifestyle, preferences, likely income and social interests. The data here represents the top 5 Mosaic Groups in each Dorset Ward.